



Prime View International Company Overview



Company Overview

- Display manufacturer focused on small and medium sized modules, especially Electronic Paper Displays (EPD)
- Leader in ePaper displays
 - #1 market share globally
 - Technology leader
 - Sole manufacturer of active matrixePaper displays
 - Top tier customer base with strong
 relationships with Amazon and Sony
 - Expanding applications usage
- Manufacturing operations in Taiwan, South Korea and China





Products & Services

	ePaper Displays	Displays for Consumer Electronics and Communications		
Products	E-Book Watch E-Tag Flexible EPD	Car video display Digital Camera Game Navigation POS Digital Video Mobile Phone DVD GPS		
Sizes	1.9", 5.0" , 6.0" or lager size	Analog: 1.0", 2.45", 3.5", 3.6", 4.0",4.5",5.0", 6.4", 6.5", 7.0", 8.0", 10.0", 10.2", 10.4" Digital: 2.36", 3.5", 6.4", 8.0"		



Investment Highlights

- Great ePaper display market opportunity
- Global leadership with strong customer base
- Industry-leading technological capabilities
- Cost efficient, high volume manufacturing operations
- Growth strategy





ePaper Displays Will Have Multiple Killer Applications
























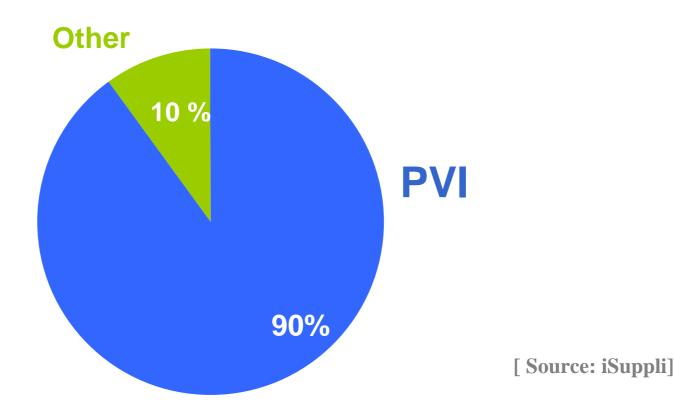






PVI - Leading Market Position

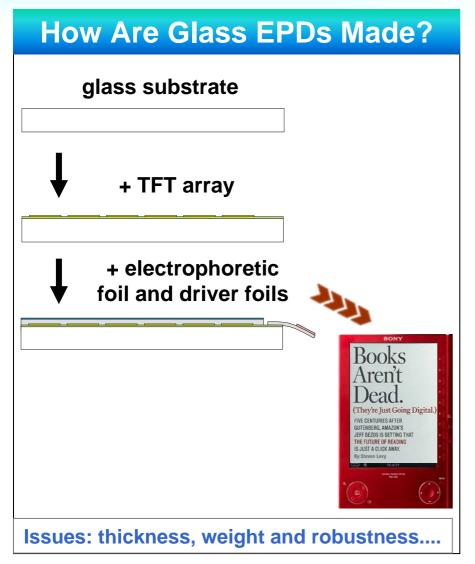
ePaper Display Market Share

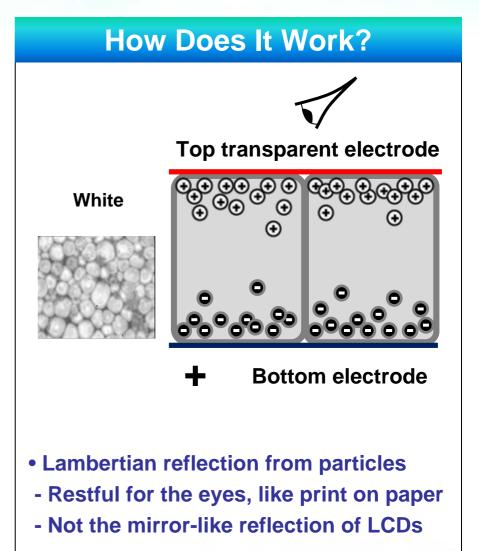


PVI is the Leader in ePaper industry, Having more than 90% Market Share.



ePaper Technology Overview







Key Benefits of ePaper Displays

READABILITY

- Ambient light
- Non-blinking
- Bright
- High contrast
- Full view angle
- Sunlight readable / Glare free

PORTABILITY

- Thin
- Lightweight
- Outdoor readable

POWER

- No backlight
- Bi-stable
- Ultra low power battery life of up to 7,000 page turns (20 full length books)

PVI is the sole manufacturer of active matrix ePaper displays in the world



ePaper Display vs. TFT LCD

Displays	EPD **TITLE** **TITL	TFT LCD	
Material	E-ink Liquid crysta		
Backlight	X	0	
Color Filter	ХО		
Process	Simple	Complicated	
Power consumption	Low power	Power-consuming	
Slimming	Average: 1mm	Thick	
Weight	Light	Much heavier	
Angle	No limited	VA Max : 170°	
Long time to read	Easy on eyes	Eye fatigue	



World Wide Locations



PVI Page:9



Summary Income Statement

NT \$ MM	2006	2007	2008	2008 Q1	2009 Q1
Net Revenues	9,789	11,642	12,161	3,072	2,572
YoY Growth	16.5%	18.9%	4.5%	39.0%	(16.3%)
cogs	8,715	9,235	11,267	2,429	2,981
Gross Profit	1,074	2,407	894	642	(410)
% of Sales	11.0%	20.7%	7.4%	20.9%	(16.0%)
Opex	771	933	1,738	288	457
Operating Profit	303	1,474	(844)	354	(867)
% of Sales	3.1%	12.7%	(6.9%)	11.5%	(33.7%)
Net Income	200	1,215	(1,232)	317	(950)
% of Sales	2.10%	10.50%	(10.1%)	10.30%	(37.0%)



Compelling Growth Strategy

- Develop products to expand applications for ePaper displays
- Ramp up production at Korean manufacturing facility
- Maintain technology leadership through investment in R&D
- Expand relationships with technology partners and customers
- Reduce costs through optimizing manufacturing process
- Supplement capabilities through acquisitions





Q & A Thank You

PVI Page:12